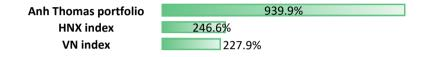


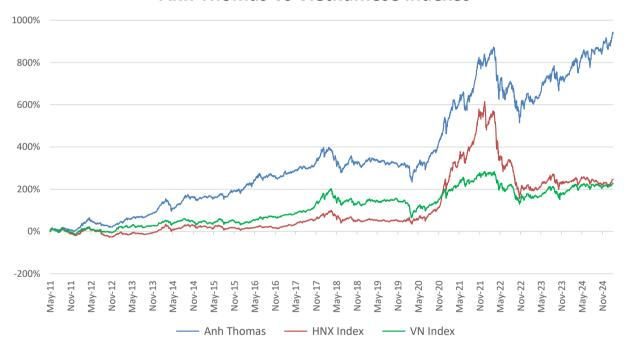
We measure only the performance of the money that was invested. We factor in any cash received in the form of dividends from stocks purchased and any realized cash that was held resultant of the sale of a stock. We do not however factor in sums received for investment that did not enter the investment cycle. Please remember that past performance is no guarantee of future results.

## **Portfolio Performance**

In February 2025, the Vietnamese stock market showed strong momentum, with the VN-Index steadily rising above the 1,300-point mark by the end of the month. Despite some foreign investor sell-offs, confidence remained high, driven by solid performances in banking and real estate. In February 2025, Hanoi index is up by 7.3% and Ho Chi Minh index is up by 3.2%. Our reference portfolio is up by 4.7%. Anh Thomas returns over the long run are quite impressive. Since being launched, Anh Thomas portfolio overall return is 939.9%, greatly outperforming both Hanoi and Ho Chi Minh indexes (246.6% and 227.9% respectively). Our strategy of targeted stock selection and local expertise continues to deliver outstanding results.



# Anh Thomas Vs Vietnamese indexes



#### **PERFORMANCE**

	LAST 3 MONTHS	6 MONTHS	12 MONTHS	3 YEARS
Anh Thomas portfolio	6.0%	8.3%	16.8%	15.9%
HNX index	6.5%	0.7%	1.6%	-42.6%
VN index	4.4%	1.7%	4.2%	-11.7%

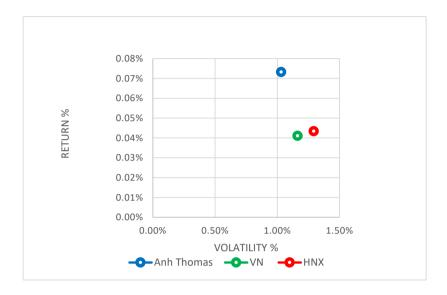






# Daily return vs Daily volatility

Anh Thomas portfolio has not only managed to perform far better than the main Vietnamese indexes but it has also managed to do so with a reasonably low volatility.



## **Current Diversification**

Diversification is a key element of our long-term investment strategy. A diversified portfolio is expected to deliver the same expected return with lower expected risk compared to an undiversified or partially diversified portfolio.

Sector	Weighting	
Industrials	22.5%	
Consumer Goods	13.0%	
Financials	21.9%	
Utilities	7.6%	
Oil & Gas	7.2%	
Technology	8.0%	
Basic Materials	7.4%	
Consumer Services	3.0%	
Health Care	8.2%	
Money Market	1.1%	
Bonds	0.1%	

